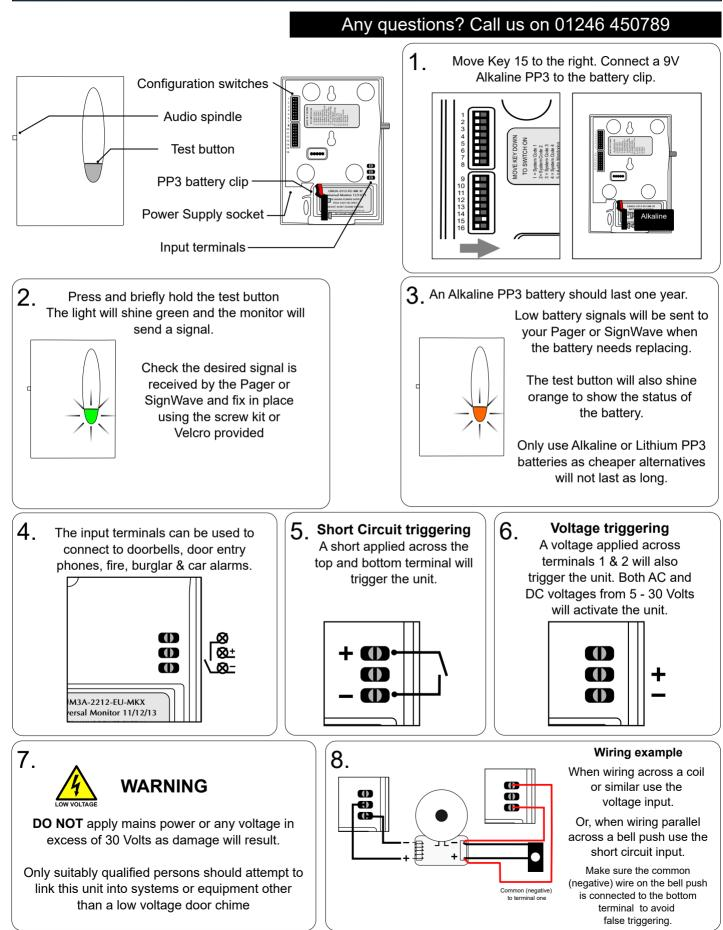
Quick start guide UM3A-2212-EU MK XI Universal monitor



WARNING! Your device and its accessories are not toys. They may contain small parts. Keep them out of the reach of small children.

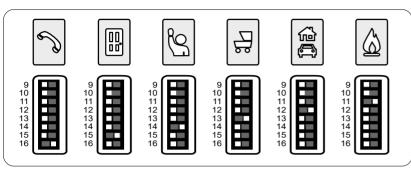
Advanced settings UM3A-2212-EU MK XI Universal monitor



Any questions? Call us on 01246 450789

Event Setting

The monitor can be coded to light any one of the event symbols on the Pager or SignWave. The diagram below shows the relevant key settings.



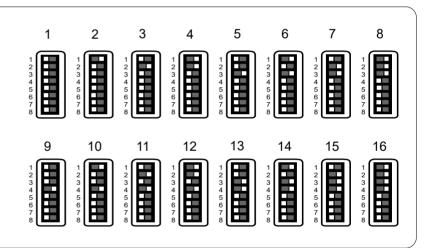
Changing the system channel code

NOTE: In most cases it is not necessary to change the system code. However, when one or more systems are in close proximity, system codes can be used to avoid interference from other SA3000 systems using up to a maximum of 16 channels.

The monitor is supplied with no system code switches set (system code 1). For reference this is the factory setting should you need to re-set the unit.

System codes can be set using key switches 1 - 4. The diagram to the right shows the 16 possible combinations.

Be sure that the same system code is set on the receiver to be used and any other monitoring options in that system.





Do not disassemble.



Do not immerse the Monitor in water or any other liquid.





WARNING! Your device and its accessories are not toys. They may contain small parts. Keep them out of the reach of small children.